

HOT WORK TOOL STEELS

	•	• •					•		
Application	n Seg	ments	;						

Available Product Variants

Long Products*

Hot Work

Plates

Open Die Forgings

Product Description

BÖHLER W302 ISODISC is a 5% chromium steel and corresponds to material number 1.2344 (X40CrMoV5-1). This common tool steel has good hot toughness as well as a high hot hardness and a high resistance against heat-checkings. The combination of these properties makes it a standard choice in extrusion, forging and low-pressure die casting. This material is also available as W302 ISOBLOC which is a remelted grade with improved cleanliness, homogeneity and toughness.

Process Melting

Airmelted

Properties

> Toughness & Ductility : good

> Wear Resistance : high

> Machinability : very high

> Hot Hardness (red hardness) : high

> Polishability: good

> Thermal conductivity : good

> Micro-cleanliness : good

Applications

- > Extrusion
- Gravity / Low Pressure Die-Casting
- > Injection Molding
- > Press Hardening / Hot Stamping
- > Mechanical Engineering
- > Forging (Hot / Semi-hot)
- > Blow Molding
- Machine knife (for producers)
- Progressive Forging (Hatebur)
- > General Components for Mechanical Engineering
- > High Pressure Die-Casting
- Other Automotive Components (Turbochargers, Piston Rings, Sensors, etc.)
- > Tool Holders (milling, drilling, turning & chucks)



^{*} Presented data refer exclusivly to long products. Please observe the detailed explanations at the end of the data sheet (pdf).



Technical data

Material designation	
1.2344	SEL
X40CrMoV5-1	EN
T20813	UNS
H13	AISI
SKD61	JIS

Standards		
	4957	EN ISO
	G4404	JIS

Chemical composition (wt. %)

С	Si	Mn	Cr	Мо	V
0.39	1.10	0.40	5.20	1.30	0.95

Material characteristics

	High temperature strength	High temperature toughness	High temperature wear resistance
BÖHLER W302 ISODISC	***	***	***
BÖHLER W300 ISODISC	**	***	**
BÖHLER W300 ISOBLOC	**	***	**
BÖHLER W302 ISOBLOC	***	***	***
BÖHLER W303 ISODISC	***	***	***
BÖHLER W320 ISODISC	***	**	***
BÖHLER W350 ISOBLOC	***	****	***
BÖHLER W360 ISOBLOC	****	***	****
BÖHLER W400 VMR	**	****	**
BÖHLER W403 VMR	***	***	***

Delivery condition

Annealed		
Hardness (HB)	max. 229	
Hardened and Tempered		
Hardness (HRC) 40 to 55 bars hardened and tempered (BHT)		
Hardened and Tempered		
Hardness (HRC)	30 to 44	

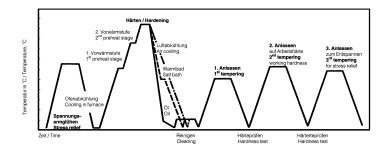




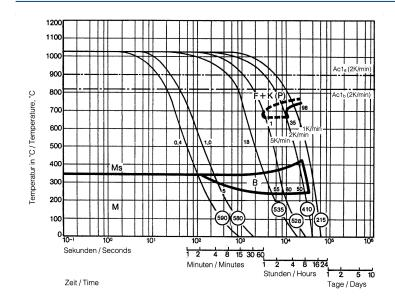
Heat treatment

Annealing					
Temperature	mperature 750 to 800 °C Holding time 6 to 8 hours. Slow, controlled furnace cooling at 10 to 20°C/h (50 to 68 °F/hr) to approx. 600°C (1112°F), further cooling in air.				
Stress relieving					
Temperature	rature 600 to 670 °C For stress relief after extensive machining or for complicated tools. Holding time depending tool size after complete heating 2 - 6 hours in neutral atmosphere. Slow furnace cooling.				
Hardening and T	empering				
Temperature	1,020 to 1,080 °C	Holding time after temperature equalization: 15 to 30 minutes; Quenching: Oil, salt bath (500 - 550°C [932-1022°F]), air, vacuum; After hardening, tempering to the desired working hardness (see tempering chart).			

Heat treatment sequence



Continuous cooling CCT curves



Austenitising temperature: 1020°C (1868°F)

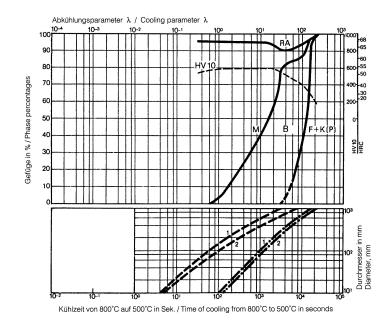
Holding time: 15 minutes

O Vickers hardness

1...35 phase percentages
0.4...18 cooling parameter, i.e. duration of cooling from 800 - 500°C (1472-932°F) in s x 10⁻²
5...1 K/min cooling rate in K/min in the 800 - 500°C (1472-932°F) range

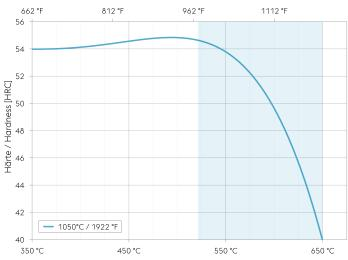


Quantitative phase diagram



- B... Bainite F... Ferrite
- K... Carbide M... Martensite
- RA...Retained austenite
- ---- Oil cooling
- • Air cooling
- 1... Edge or face 2... Core

Tempering chart



Anlasstemperatur / Tempering temperature [°C / °F]

Tempering:

Slow heating to tempering temperature immediately after hardening / time in furnace 1 hour for each 0,787 inch (20 mm) of workpiece thickness but at least 2 hours / cooling in air. It is recommended to temper at

A third tempering cycle for the purpose of stress relieving may be advantageous.

1st tempering approx. 86°F (30°C) above maximum secondary hardness.

2nd tempering to desired working hardness. The tempering chart shows average tempered hardness values.

3rd for stress relieving at a temperature 86 to 122 °F (30 to 50°C) below highest tempering temperature.

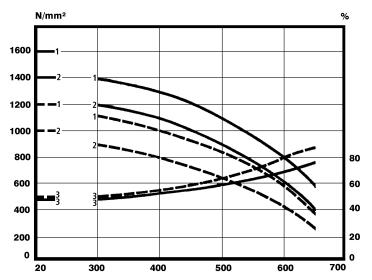
Recommended tempering temperature range is indicated by the blue area in the chart.

Hardening temperature: 1050°C (1922°F) Specimen size: square 50 mm





Hot strength chart



- heat treated 1600 N/mm² heat treated 1200 N/mm²
- 1... Tensile strength N/mm² 2... 0.2% proof stress N/mm²
- 3... Reduction of area %

Prüftemperatur in °C / Tested at °C

Physical Properties

Temperature (°C)	20
Density (kg/dm³)	7.8
Thermal conductivity (W/(m.K))	24.3
Specific heat (kJ/kg K)	0.46
Spec. electrical resistance (Ohm.mm²/m)	0.52
Modulus of elasticity (10 ³ N/mm ²)	215

Thermal Expansions between 20°C | 68°F and ...

Temperature (°C)	100	200	300	400	500	600	700
Thermal expansion (10 ⁻⁶ m/(m.K))		12	12.2	12.5	12.9	13	13.2

If other available product variants are listed in addition to long products, please note that these may differ in terms of melting process, technical data, delivery and surface condition as well as available product dimensions. For mandatory technical specifications, other requirements and dimensions, please contact our regional voestalpine BÖHLER sales companies. The data contained in this brochure is merely for general information and therefore shall not be binding on the company. We may be bound only through a contract explicitly stipulating such data as binding. Measurement data are laboratory values and can deviate from practical analyses. The manufacture of our products does not involve the use of substances detrimental to health or to the ozone layer.

voestalpine BÖHLER Edelstahl GmbH & Co KG

Mariazeller Straße 25 8605 Kapfenberg, AT

T. +43/50304/20-0

E. info@bohler-edelstahl.at

https://www.voestalpine.com/bohler-edelstahl/de/

